# Interim presentation Second quarter 2017

Sverre Hurum, CEO Lisbeth Sneve Viker, Finance Manager 24 August 2017

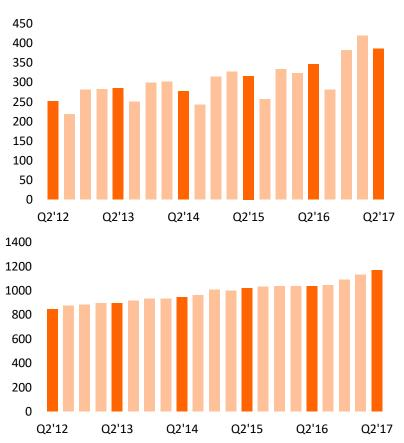
# Highlights in the quarter

#### Revenue and EBIT

- Operating revenues increased by 11.7 percent to NOK 385.7 million (y-o-y)
- EBIT decreased by 10.2 percent to NOK 36.8 million (y-o-y)
- o 1 166 employees
  - Up 35 from Q1'17
  - An increase of 133 in the past 12 months
- Still strong market

#### Revenue and number of employees

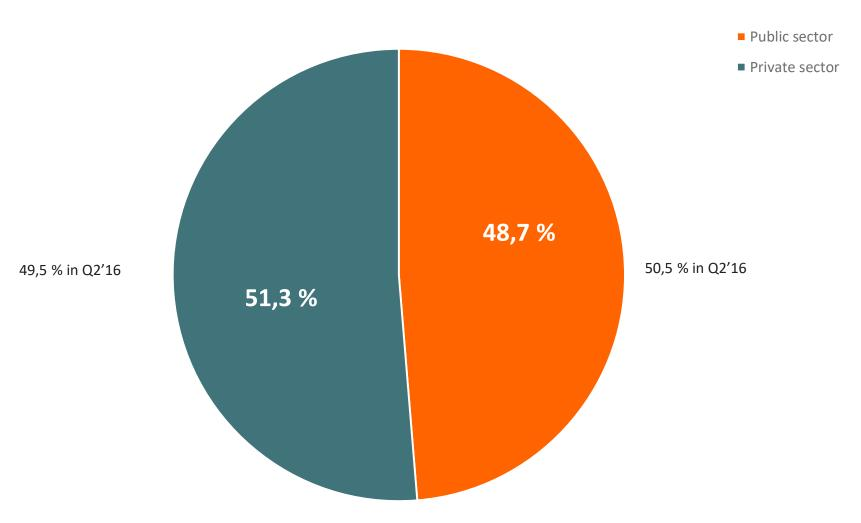
MNOK and number



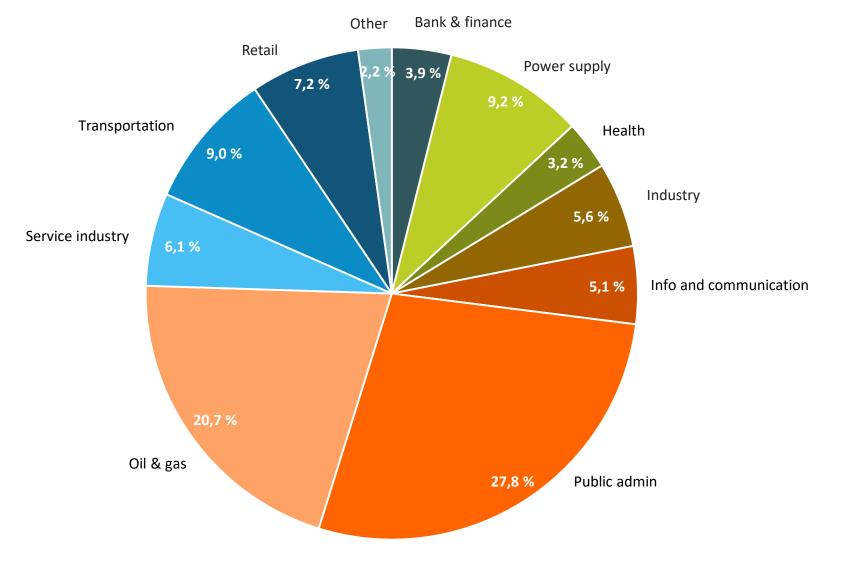


# **Operational Review**

### Public and private sector



### Business sectors Q2 2017





# Sectors with high increase in revenue

#### Public admin

- Increased by 30.2 percent (y-o-y)
- Represents 27.8 percent of total revenues in Q2'17

#### o Retail

- Increased by 18.4 percent (y-o-y)
- Represents 7.2 percent of total revenues in Q2'17

#### Industry

- Increased by 47.5 percent (y-o-y)
- Represents 5.6 percent of total revenues in Q2'17


#### Info and communication

- Increased by 28.1 percent (y-o-y)
- Represents 5.1 percent of total revenues in Q2'17



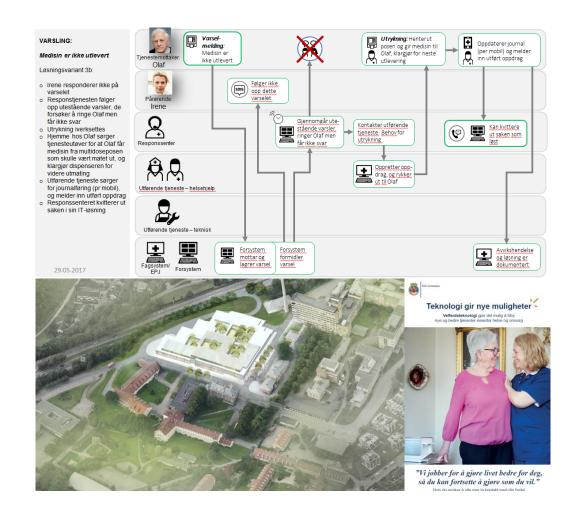
### Sensor to cloud projects gaining traction

- We deliver real-life, end-to-end industrial IoT solutions to Statoil, Hydro, Dolphin and others
- Use cases include:
  - production optimisation
  - performance benchmarking
  - predictive maintenance
  - reliability analysis



# The future of local healthcare

- Bouvet helps Oslo municipality to:
  - use service design to map future health services
  - develop services that enable the elderly to stay home longer, and a national infrastructure to support these services
  - develop new work processes and ICT support for the second largest emergency ward in the world



### Employees in media

#### Slik unngår du hackerne

ELISE RØNNEVIG	inn sensitiv informasjon
ANDERSEN	som brukernavn og passore Sender noen en link til de
Tar du disse forholds-	via e-post, og du blir bed
regiene, bør du være	om å logge på et eller anne
rimelig trygg, mener ekspertene.	<ul> <li>ikke gjør det med mindr siden er kryptert. For eksem</li> </ul>
	pel taster du ikke inn net
Alltid oppgrader til siste versjon	bankpassordet hvis du ikk er sikker på at det faktisk e
-Hyppige sikkerhetsopp-	bankens riktige nettside di
dateringer fra for eksem-	er inne på, sier Gravråk.
pel Apple, Microsoft eller Windows kommer ofte for	A Bruk totrinnspålogging
å fikse sikkerhetshull som	4 Når du skal inn på net
er oppdaget. Når en ny opp-	banken må du gjennom ti
datering dukker opp, bør du	trinn, ofte med kodebrikk
benytte deg av den med en	inkludert, for å logge deg på
gang, råder Martin Gravråk,	Det er et sikkert kort for a
hackingekspert og system- utvikler i Bouvet.	uvedkommende ikke kan komme seg inn.
utvikier r bouvet.	- Mange vet imidlertie
Bruk et sterkt passord	ikke at dette er noe som kan
🚄 - Du må ha et passord	aktiveres på de andre prof
som er langt nok, og for all	lene dine også - Facebook fo
del - ikke bruk «passord» som passord. Det er utro-	eksempel, sier Hans Mariu Tessem, seniorrådgiver ho
som passoru. Det er utro-	ressent, seniorraugiver nu

som passord. Det er utro-lig hvor mange som fort-satt gjør akkurat det, råder Gravråk. 5 Ta sikkerhetskopi - En sikkerhetskopi e 3 Sjøkk URLEN Dubarsthvilken nettside ubefinner degar- Addett -Du må sjøkka at metlese-ren må sjøkka at metlese-ren må sjøkka at metlese-kvikig er det har du taster Norheim.

Aftenposten 14. mai 2017



Unngå hackerne med disse fem triksene Tar du disse forholdsreglene, bør du være rimelig trygg, mener ekspertene





Many =



Unngå hackerne med disse fem triksene Tar du disse forholdsreglene, bør du være rimelig trygg, mener ekspertene.

FLOR DOMENTS ADDRESS 000 Over 70 land skal være rammet av et

verdensomspennende dataangrep. Tre norske virksombeter er så langt rammet av det verdensomspennende dataviruset Wanna Decryptor. <u>Choice Hotels</u> opplyste fredag kyeld at de er blant de



Unngå hackerne med disse fem triksene

Tar du disse forholdsreglene, bør du være rimelig trygg, mener ekspertene.



Unngå hackerne med disse fem triksene

Tar du disse forholdsreglene, bør du være rimelig trygg, mener ekspertene.

AV ELISE HONNEVIG AND Det omfattende hackerangrepet som primært rammet Ukraina og Russland tirsdag, fortsetter å spre seg verden over. To bedrifter i Norge skal være rammet,

følge cybersikkerhetseksperter ligner dette angrepet på WannaCry-angrepet i slutten av mai.

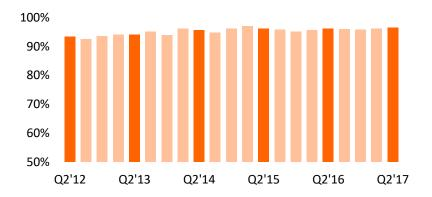
#### Aftenpoften A-magasinet Culoby Sport Meninger Jonann Meny 📆 Unngå hackerne med disse fem triksene EUSE RONNEYIG ANDERSEN OPPDATERT, 31 MA(2017 12/33 / PUBLISERT) 13 MA(2017 08/08 0 0 0

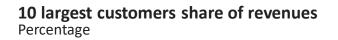
Tar du disse forholdsreglene, bør du være rimelig trygg, mener ekspertene.

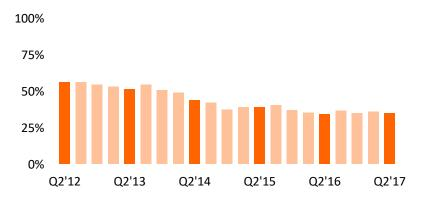
#### Customer and project mix

- Project mix
  - Variable contracts account for 96.4 percent of total revenues
- Client portfolio
  - The 10 largest customers represent 34.8 percent of total revenues – up from 34.4 percent in Q2'16
  - The 20 largest customers represent 47.4 percent of total revenues – up from 47.1 percent in Q2'16

Variably priced contracts share of revenues Percentage



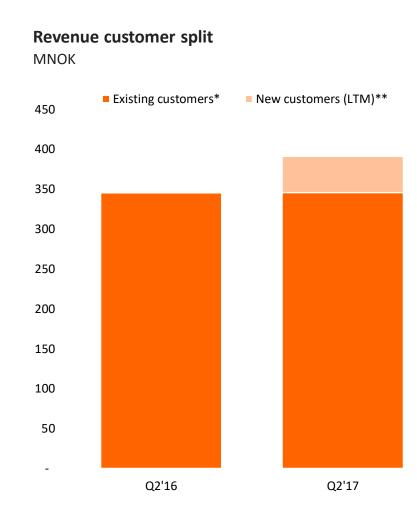




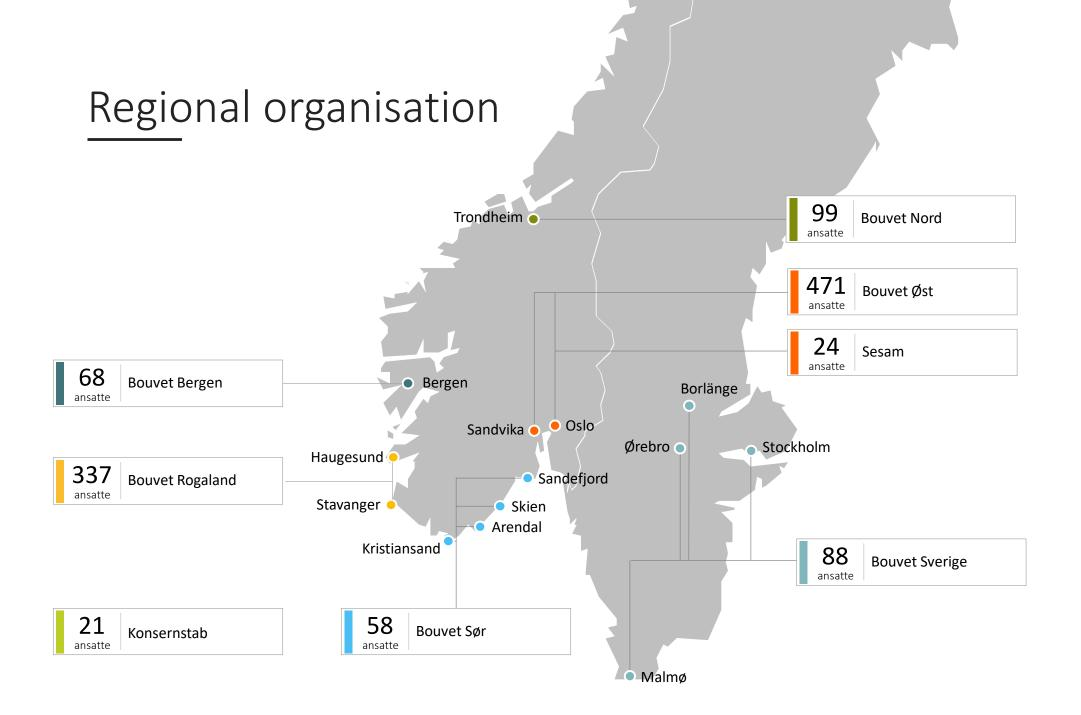
#### Client development

- Existing clients\*
  - Accounted for 88.4 percent of revenues in Q2'17
- New customers\*\*
  - Customers won over the past year generated revenues of NOK 45.3 million in Q2'17

\* Existing customers defined as customers that were invoiced in the corresponding quarter last year \*\* New customers defined as customers won since end of corresponding quarter last year



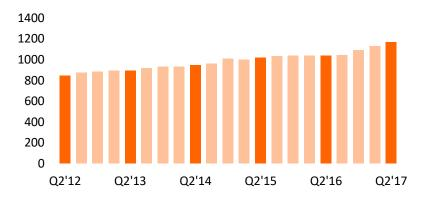
12



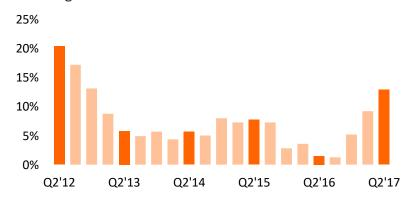
### Enthusiastic and competent employees

- 1 166 employees at the end of the second quarter
  - Up 35 from Q1'17
  - 133 more employees in the past 12 months
  - Average number of employees in the quarter up 11.7 percent from Q2'16





#### Annual growth in number of employees Percentage





# **Financial Review**

Key figures

Three months ending		Twelve months ending			
30.06.2017	30.06.2016	Change	30.06.2017	30.06.2016	Change
385.7	345.3	11.7 %	1 467.4	1 258.0	16.6 %
36.8	41.0	-10.2 %	123.0	94.0	30.8 %
9.5 %	11.9 %		8.4 %	7.5 %	
37.6	41.0	-8.3 %	123.7	95.5	29.5 %
28.3	30.9	-8.2 %	94.3	70.3	34.1 %
2.72	2.94	-7.7 %	9.20	6.80	35.2 %
6.2	20.7	-70.0 %	94.4	98.5	-4.2 %
32.0 %	34.4 %		32.0 %	34.4 %	
56.0	101.9	-45.0 %	56.4	101.9	-45.0 %
1 166	1 033	12.9 %	1 166	1 033	12.9 %
1 158	1 037	11.7 %	1 100	1 031	6.7 %
	30.06.2017 385.7 36.8 9.5 % 37.6 28.3 2.72 6.2 32.0 % 56.0 1 166	30.06.2017       30.06.2016         385.7       345.3         36.8       41.0         9.5 %       11.9 %         37.6       41.0         28.3       30.9         272       2.94         32.0 %       34.4 %         11.66       1033	30.06.2017         30.06.2016         Change           385.7         345.3         11.7 %           36.8         41.0         -10.2 %           9.5 %         11.9 %         -           37.6         41.0         -8.3 %           28.3         30.9         -8.2 %           28.3         30.9         -8.2 %           37.6         41.0         -8.3 %           28.3         30.9         -8.2 %           37.6         41.0         -8.3 %           28.3         30.9         -8.2 %           32.0 %         34.4 %         -70.0 %           32.0 %         34.4 %         -45.0 %           1166         1 033         12.9 %	30.06.201730.06.2016Change30.06.2017385.7345.311.7 %1 467.436.841.0-10.2 %123.09.5 %11.9 %8.4 %37.641.0-8.3 %123.728.330.9-8.2 %94.32.722.94-7.7 %9.206.220.7-70.0 %94.432.0 %34.4 %32.0 %11661 03312.9 %1 166	30.06.201730.06.2016Change30.06.201730.06.2016385.7345.311.7 %1467.41258.036.841.0-10.2 %123.094.09.5 %11.9 %8.4 %7.5 %37.641.0-8.3 %123.795.528.330.9-8.2 %94.370.32.722.94-7.7 %9.206.806.220.7-70.0 %94.498.532.0 %34.4 %32.0 %34.4 %1166103312.9 %11661033

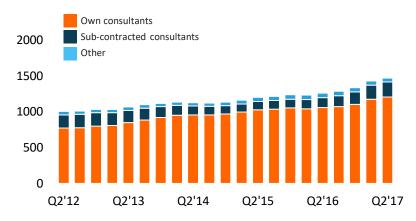
#### Revenue

- Revenues increased by 11.7 percent y-o-y
  - Revenues from own consultants increased by 10.2 percent to NOK 314.2 million
  - Revenues from sub-contracted consultants increased by 35.7 percent to NOK 58.3 million
  - Other revenues decreased by 23.6 percent to NOK 13.2 million

#### **Revenue split (quarterly figures)** MNOK



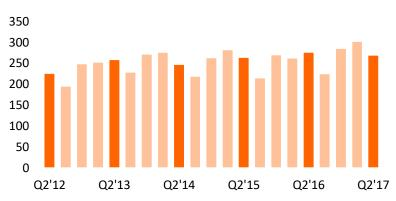
#### **Revenue split (12 months rolling average)** MNOK



### Revenues from own consultants

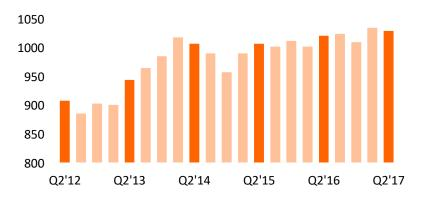
- Increased 10.2 percent y-o-y
  - Positive impact from increase in billing ratio by 3.4 percentage points
  - Positive impact from 11.7 percent increase in average number of employees
  - Positive impact from 1.8 percent increase in prices for group hourly services
  - 58 workdays in Q2'17– four fewer than Q2'16

**Revenue per employee (quarterly figures)** TNOK

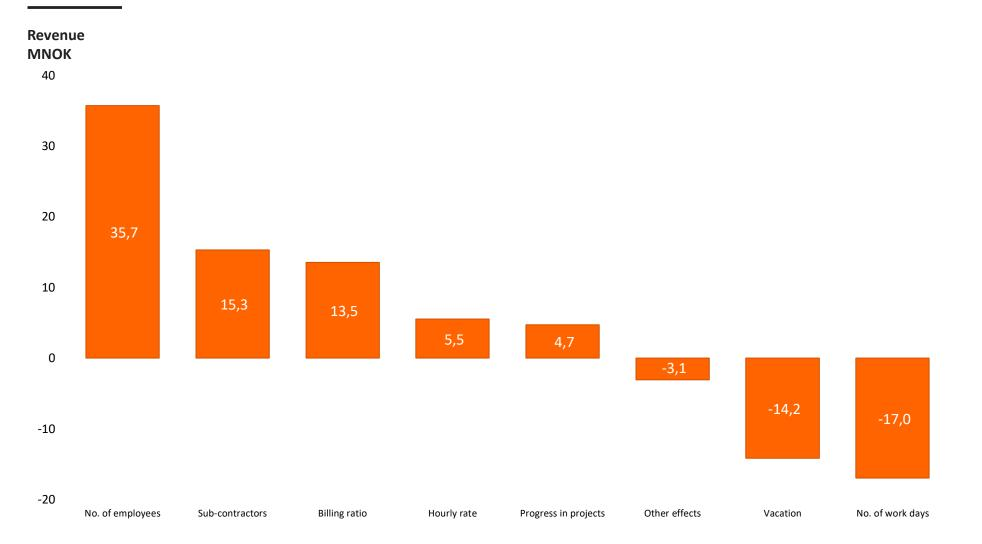




TNOK

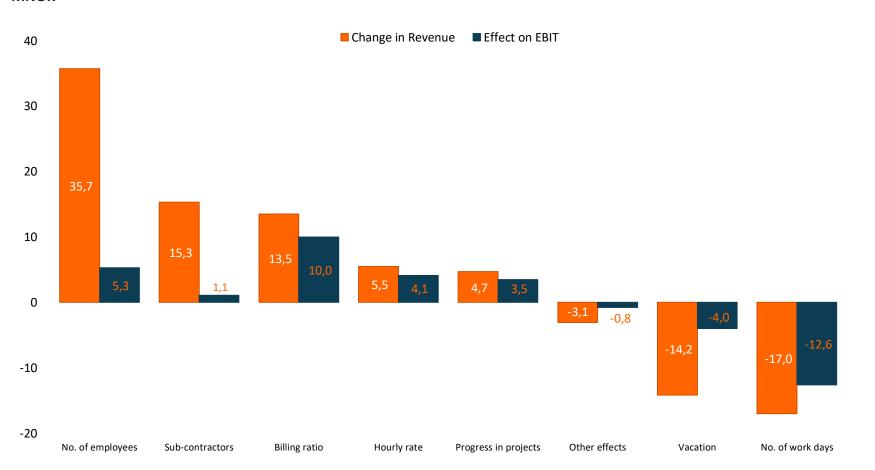


#### Analysis of change in revenues y-o-y



## Change in revenues – effect on EBIT

Revenue MNOK

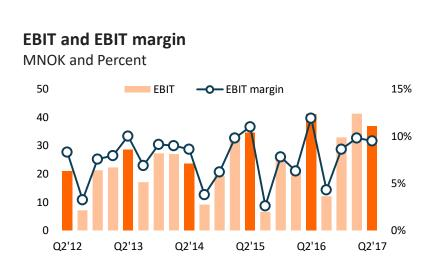


bouvet

# bouvet

#### Earnings

- Operating profit decreased y-o-y in Q2'17
  - EBIT margin of 9.5 percent compared to 11.9 percent in Q2'16
- Operating expenses increased by 14.6 percent compared to Q2'16
- General growth in pay rate 2.1 percent y-o-y
- Other operating expenses increased 25.8 percent



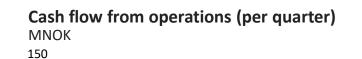


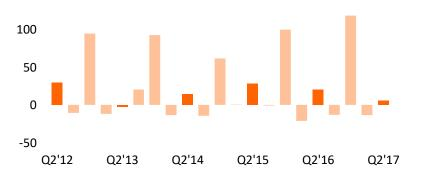
MNOK and Percent

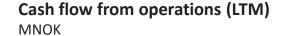


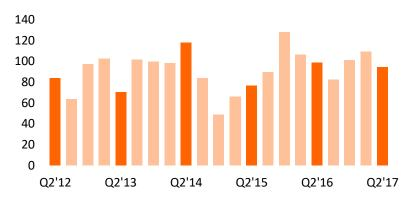
#### Cash flow

- Cash flow from operations
  - NOK 6.2 million in Q2'17 compared to NOK 20.7 million in Q2'16
- Last 12 months
  - Operational cash flow over the last 12 months was NOK 94.4 million
- Cash flow from investing activities
  - Negative NOK 6.5 million compared to negative NOK 4.2 million in Q2'16







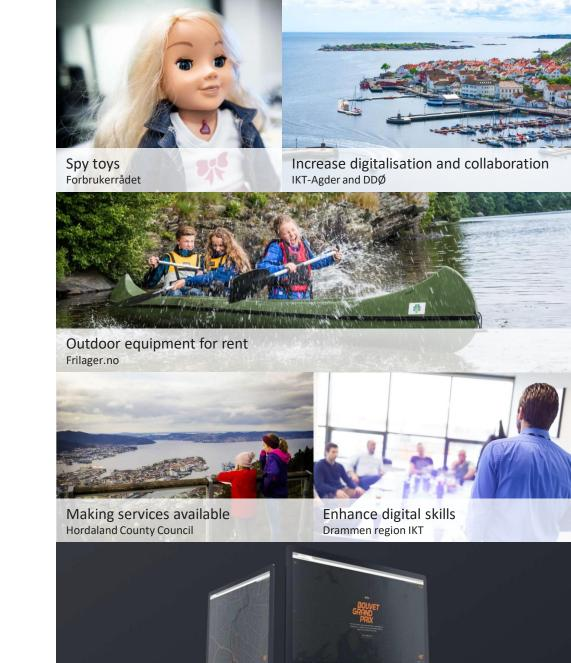






### Outlook

- Focus on digital leadership increase investment
- Clients see benefits from digitalisation
- Digital technologies are changing way of working



Addictive game Bouvet

#### Shareholders as of 23.08.2017

Investor	Number of shares	% of total
VARNER KAPITAL AS	1 070 000	10,44 %
VPF NORDEA AVKASTNING	919 020	8,97 %
STENSHAGEN INVEST AS	725 402	7,08 %
PROTECTOR FORSIKRING ASA	700 000	6,83 %
MP PENSJON PK	569 904	5,56 %
HURUM SVERRE FINN	507 873	4,95 %
VEVLEN GÅRD AS	420 000	4,10 %
STUBØ ERIK	237 373	2,32 %
JPMORGAN CHASE BANK	225 845	2,20 %
STOREBRAND VEKST VERDIPAPIRFOND	206 462	2,01 %
UBS SWITZERLAND AG	203 500	1,99 %
SIX SIS AG	200 000	1,95 %
DYVI INVEST AS	200 000	1,95 %
STOREBRAND NORGE I VERDIIPAPIRFOND	197 789	1,93 %
TELENOR PENSJONSKASSE	186 800	1,82 %
BOUVET ASA	138 682	1,35 %
VOLLE ANDERS	119 590	1,17 %
VERDIPAPIRFONDET STOREBRAND OPTIMA	110 041	1,07 %
RADIG NILS-HÅKAN	79 754	0,78 %
SVENDSEN PAUL HALLAN	74 368	0,73 %
Number of shares held by the 20 largest shareholders	7.092.403	69,20 %